
MANDALA NO.2 | MANDALA NO.2 - CEILING MOUNTED - 1000 | MAND-NO2-1000-C

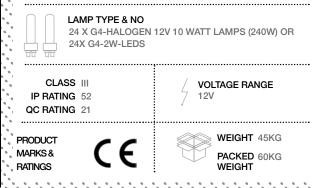


DESCRIPTION

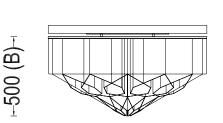
An intense Illuminated Mandala sculpture inspired by Islamic patterns which have been translated into three dimensions through the extrusion of the complex interlocking geometry. Made from lasercut stainless steel frames, chrome plated brass components, ballchain. Illuminated by a combination of surface mounted and suspended G4 Halogen lamps. Mandala No.2 is a 'shallower' version than Mandala No.1 with a more evident pattern from any angle PRODUCT SIZE SHADE SIZE: 1000W X 500H MM / TOTAL HEIGHT: 520MM

PACKAGING DIMENSIONS

1140MM(W) X 1140MM(L) X 390MM(H)



* METALLIC



TECHNICAL DRAWING

-520 (A)-



INTERACT

SELECT COLOUR

LEGI	COLOUR		ADDITIONAL	
)	SILVER *	A		
)	BRASS *	В		
)	COPPER *	c		
)	SMOKE *			
)	MIXED METALIC *	LAMP TYPE		
)	RUST *			
	WHITE			
)	RED	QUANTITY	WEB LINK	DOWNLOAD

CUSTOMISE DIMENSIONS

ADDITIONAL COMMENTS

/∔∖